

- COTTON
- COCUDAKL
- KAPAS

Kedia Stock & Commodities Research Pvt. Ltd.





Cotton Complex

Commodity	Expiry	Open	High	Low	Close	% Change
COTTONCANDY	31-May-24	62140.00	62400.00	62140.00	62220.00	-0.42
COCUDAKL	19-Apr-24	2,621.00	2,640.00	2,615.00	2,630.00	0.23
COCUDAKL	20-May-24	2,655.00	2,670.00	2,648.00	2,662.00	0.11
		\	1			
KAPAS	30-Apr-24	1,538.00	1,541.50	1,525.50	1,536.00	-0.55

International Rates

Commodity	Price	Open	High	Low	% Chg
US COTTON	89.09	89.00	89.22	88.93	0.22
ZCE COTTON	16230.00	16240.00	16270.00	16170.00	0.06
ZCE COTTON YARN	21635.00	21635.00	21635.00	21635.00	0.32
USDINR	83.47	83.59	83.40	83.54	0.07


Cotton candy prices experienced a decline of -0.42% yesterday, settling at 62,220, primarily influenced by upward revisions in cotton production estimates by key organizations such as the Cotton Association of India (CAI) and the Cotton Corporation of India (CCI). CAI raised its cotton production estimate for the current season to 309.70 lakh bales, while CCI reported procurement of 32.81 lakh bales so far this season. Additionally, the Southern India Mills' Association (SIMA) urged textile mills to refrain from panic buying amidst a recent surge in cotton prices. Increased supply expectations globally, including higher production estimates in India and Australia, contributed to the downward pressure on cotton prices. However, despite higher global production and trade, ending stocks are projected to be lower, indicating potential tightening of supply-demand dynamics. On the technical front, the cotton candy market witnessed fresh selling, with a 1.62% increase in open interest, settling at 439 contracts. Prices declined by -260 rupees. Currently, cotton candy is finding support at 62,100, with further support at 61,990 levels. Resistance is anticipated at 62,360, with a potential move above leading to testing 62,510 levels. Overall, cotton candy prices reflect a combination of factors including production estimates, demand-supply dynamics, and market sentiment. While increased supply expectations weigh on prices, concerns over tightening ending stocks could provide support in the near term. Market participants remain cautious amidst fluctuations in global production and consumption patterns, closely monitoring both domestic and international developments in the cotton market.

Disclaimer: http://bit.ly/2ziDavw

kediaadvisory.com











Spot Rates

Commodity	Location	Price	% Chg
29 mm Cotton	राजकोट	29,135.80	-0.06
29 mm Cotton	कादी	29,293.45	0.2

Open Interest Snapshot

Commodity	Expiry	% Change	% Oi Change	Oi Status
COTTONCANDY	31-May-24	-0.42	1.62	Fresh Selling

Technical Chart




SELL COTTONCANDY MAY @ 62400 SL 62800 TGT 62000-61700. MCX


Trading Levels


Commodity	Expiry	Close	R2	R1	PP	\$1	\$2
COTTONCANDY	31-May-24	62220.00	62510.00	62360.00	62250.00	62100.00	61990.00

Disclaimer: http://bit.ly/2ziDavw

/ /kediaadvisory









Spot Rates

Commodity	Location	Price	% Chg
Cotton Seed Oilcake	आकोला	2,745.50	0.37
Cotton Seed Oilcake	कादी	2,755.20	0.48

Open Interest Snapshot

Commodity	Expiry	% Change	% Oi Change	Oi Status
COCUDAKL	19-Apr-24	0.23	-10.67	Short Covering
COCUDAKL	20-May-24	0.11	17.86	Fresh Buying

Technical Chart



BUY COCUDAKL APR @ 2600 SL 2570 TGT 2650-2680. NCDEX


Trading Levels

Commodity	Expiry	Close	R2	R1	PP	\$1	\$2
COCUDAKL	19-Apr-24	2,630.00	2653.00	2628.00	2628.00	2616.00	2603.00
COCUDAKL	20-May-24	2,662.00	2682.00	2660.00	2660.00	2650.00	2638.00

Disclaimer: http://bit.ly/2ziDavw













Spot Rates

Commodity	Location	Price	% Chg
Kapas	राजकोट	1,515.40	0.19
Kapas	कादी	1,522.80	-0.26

Open Interest Snapshot

Commodity	Expiry	% Change	% Oi Change	Oi Status
KAPAS	30-Apr-24	-0.55	-8.01	Fresh Buying

Technical Chart



BUY KAPAS APR @ 1530 SL 1520 TGT 1550-1560. NCDEX

Trading Levels

Commodity	Expiry	Close	R2	R1	PP	\$1	\$2
KAPAS	30-Apr-24	1,536.00	1550.00	1543.00	1534.00	1527.00	1518.00

Disclaimer: http://bit.ly/2ziDavw

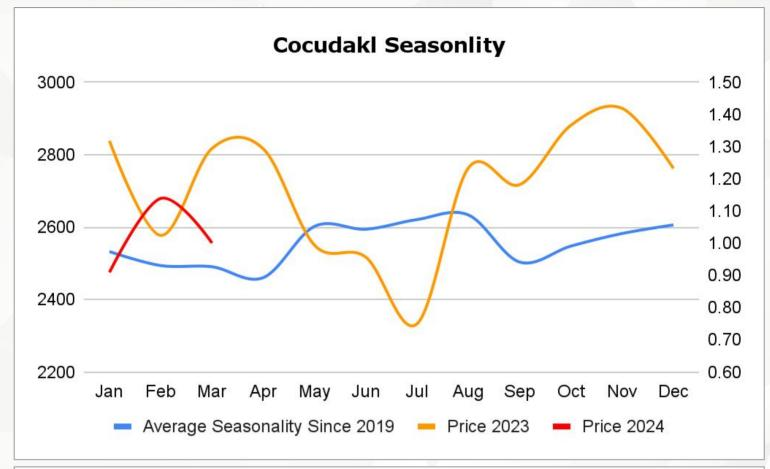


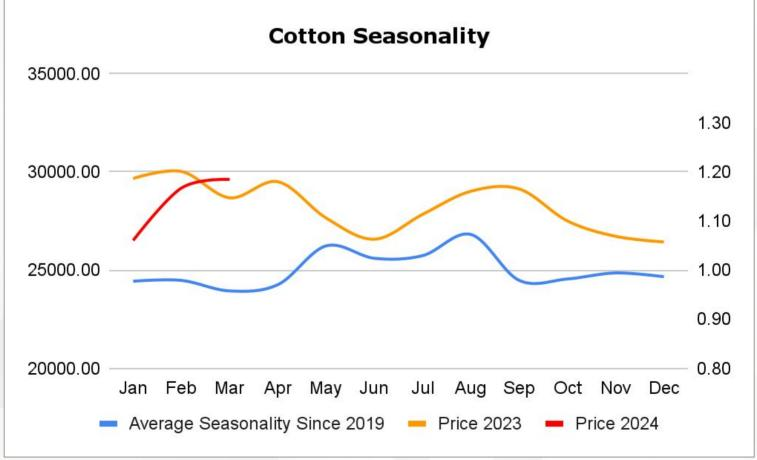













Disclaimer: http://bit.ly/2ziDavw











This Report is prepared and distributed by Kedia Stocks & Commodities Research Pvt Ltd. Our SEBI REGISTRATION NUMBER - INH000006156. for information purposes only. The recommendations, if any, made herein are expressions of views and/or opinions and should not be deemed or construed to be neither advice for the purpose of purchase or sale through KSCRPL nor any solicitation or offering of any investment /trading opportunity. These information/opinions/ views are not meant to serve as a professional investment guide for the readers. No action is solicited based upon the information provided herein. Recipients of this Report should rely on information/data arising out of their own investigations. Readers are advised to seek independent professional advice and arrive at an informed trading/investment decision before executing any trades or making any investments. This Report has been prepared on the basis of publicly available information, internally developed data and other sources believed by KSCRPL to be reliable. KSCRPL or its directors, employees, affiliates or representatives do not assume any responsibility for or warrant the accuracy, completeness, adequacy and reliability of such information/opinions/ views. While due care has been taken to ensure that the disclosures and opinions given are fair and reasonable, none of the directors, employees, affiliates or representatives of KSCRPL shall be liable for any direct, indirect, special, incidental, consequential, punitive or exemplary damages, including lost profits arising in any way whatsoever from the information/opinions/views contained in this Report. The possession, circulation and/or distribution of this Report may be restricted or regulated in certain jurisdictions by appropriate laws. No action has been or will be taken by KSCRPL in any jurisdiction (other than India), where any action for such purpose (s) is required. Accordingly, this Report shall not be possessed, circulated and/ or distributed in any such country or jurisdiction unless such action is in compliance with all applicable laws and regulations of such country or jurisdiction. KSCRPL requires such a recipient to inform himself about and to observe any restrictions at his own expense, without any liability to KSCRPL. Any dispute arising out of this Report shall be subject to the exclusive jurisdiction of the Courts in India.



KEDIA STOCKS & COMMODITIES RESEARCH PVT LTD

Mumbai, India

SEBI REGISTRATION NUMBER - INHO00006156

For more details, please contact: +91 93234 06035 / 96195 51022

Email: info@kediaadvisory.com

Regd.Off.: 1, 2, 3 & 4, 1st Floor, Tulip Bldg, Flower Valley Complex, Khadakpada Circle, Kalyan-(W), Mumbai-421301